


#### Verkkokauppa.com Q2 2020 Finland's most popular webstore

24.7.2020 | Panu Porkka

Questions during or after the presentation - investors@verkkokauppa.com

### Today's Agenda

- Key Figures Q2/2020
- Sales and Profitability Development
- Competitive Advantage's
- Market Outlook 2020
- Key Takeaways
- Q&A



#### Income Statement Q2

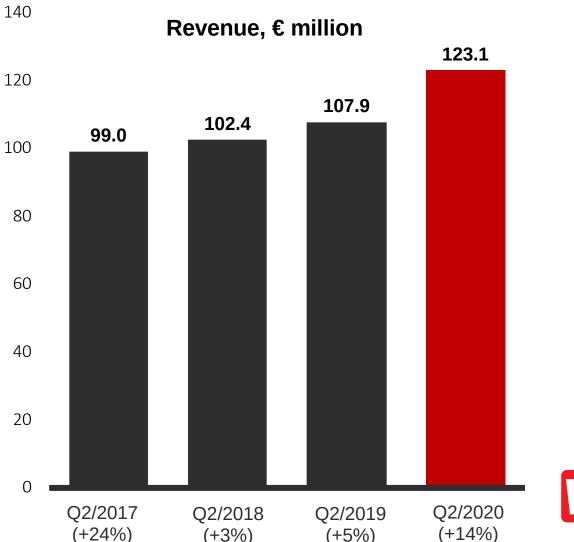
EUR million	Q2/2020	Q2/2019	Change, %
Revenue	123.1	107.9	14.1%
Gross profit	21.4	15.3	39.7%
Gross margin	17.4%	14.2%	22.4%
Personnel expenses	-8.4	-8.1	3.7%
Other opex	-7.5	-5.9	27.5%
Operating profit	4.4	0.2	2,198%
Operating margin	3.5%	0.2%	1,914%
Comparable operating profit	4.8	0.2	2,446%
Comparable operating margin, % of revenue	3.9%	0.2%	2,132%
Net profit	3.3	-0.2	2,243%

- 26<sup>th</sup> consecutive growth quarter
- Record Operating profit, increase of +4.2meur
- Quarterly dividend of 0.054eur



#### Sales Development in Q2

- Sales channel development driven by strong web sales (web visitors Q2 +33%)
- During Q2 the number of new online customers grew by +39%
- Good availability and multiple delivery options meeting our customers' needs
- Strong performance in several evolving categories
  - BBQ&Cooking+50%, Sports +46%, Home&Lighting +45%, Food&Drink +37%, MDA +33%
- Headwind in Export and B2B due to COVID-19 impact and restrictions



#### Profitability Development in Q2

- Sales mix having a positive impact on margin
- Strong sales increase in higher margin categories
- Improved stock turnover
- Optimized online marketing to build up exposure and traffic



#### Balance Sheet & Cash Flow 30.6.2020

- Inventory 56.7 (52.9) million euros on
- Cash flow from operating activities 1-6/2020
  +1.0 (-13.4) million euros
- Investments 1-6/2020 were 0.7 (0.8) million euros
- Cash **34.9** (26.1) million euros
- Equity ratio 27.4% (27.7%)
- Undrawn revolving credit facilities **20** million euros



#### 2020 Guidance - updated

 • Revenue
 • €520m - €545m (2019 €504m) Prior guidance Revenue €510m-€530m and Operating profit €12m-€15m



Verkkokauppa.com's vision is to be a Nordic leader in retail through cost-efficiency, brand image, own ecosystem and scalable business model



#### Nasdaq Helsinki

- June 5, 2020 Verkkokauppa.com shares listed on Nasdaq Helsinki's Official List
- Opportunity to reach new potential owners and develop company's awareness through Nasdaq Helsinki
- Better exposure for foreign investors

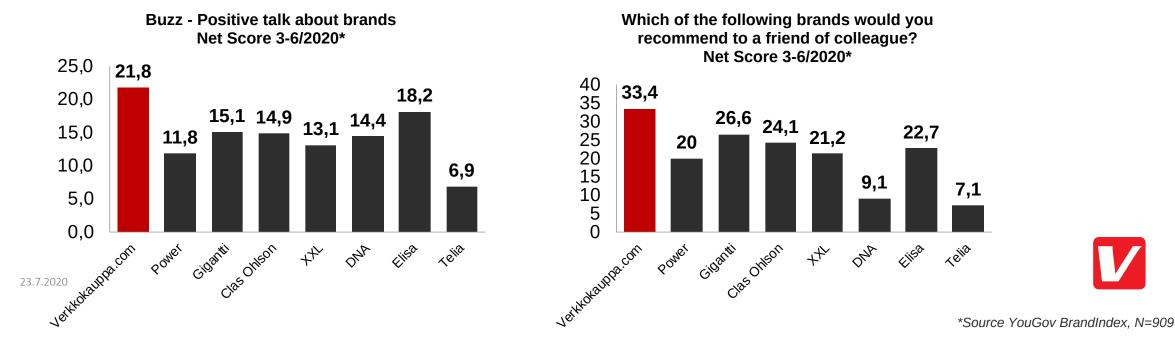


#### Strong Market Position in Changing Retail Landscape

- Best positioned brand in e-commerce in Finland, most visited website
  - 37 million visits during H1

10

- Cornerstone in Finnish retail, built to utilize changing environment and market situation
- Local hero ready for the Amazon opportunity leading into retail going online at a faster pace (price comparison, fast deliveries, local presence)



#### **Fast and Seamless Customer Experience**

- Search engine updated, wisdom of the crowd gives better results with fewer search words
- New Product Information system deployed improving search with more attributes
- New Customer Data Platform up and running ٠ for better customer segmentation
- Online Outlet store in beta. full launch during Q3
- New contactless 24/7 click & collect starting • in Jätkäsaari during Q3



🖵 Ostoskori

Saatavilla: 🔵 Heti

Toimitustapa:

Maksutapa:

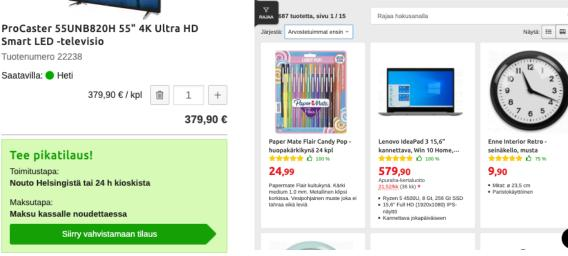








Toimitukset jopa samana iltana. Lue lisää toimitustavoistamme tästä






Q

#### Wide Assortment and Best Availability

- Launch of cordless outdoor power tools in April
- Lots of new smaller categories and new brands added to the assortment
  - Jacuzzis, Minn Kota Trolling motors, Garden pools, Escooters, Webasto charging stations, Sonos audio products, DJI Enterprise drones, Traeger pellet grills
- Search ongoing for new domestic partners and products to be sold on Verkkokauppa.fi



## **Development of Delivery Options**

- Same day deliveries
  - 3h delivery price reduced from 39,99€ to 24,99€ in January
  - Same day delivery as a new option in great Helsinki area since January and in Tampere region since June (16,99€)
  - $\rightarrow$  +665% growth in same day deliveries during Q2
- Strong growth in demand of different delivery options during Q2
  - Home deliveries +96%
  - Deliveries to parcel lockers +66%

	K	



#### Key Development Priorities in 2020

- Maintaining safety, securing operations and reacting to changing market situation due to COVID-19
- Continuing brand marketing to increase awareness and top-of-mind to secure future growth and maximize opportunities
- Development of superior **product information** continues
- Keeping focus on category- and supply chain management
- Maintaining **low-cost operations** as key competitive advantage
- Securing strong cash position with growing dividend

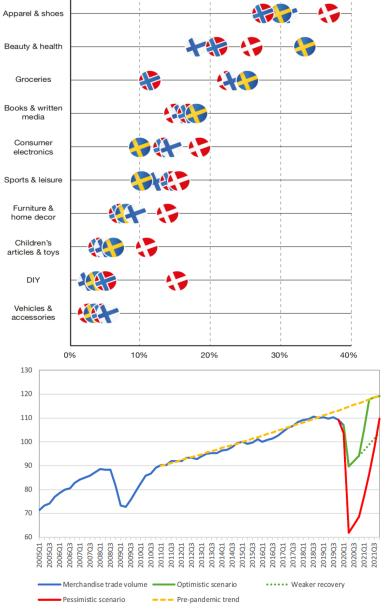


# Market Outlook



#### Market Development

- Shift to online can be seen in all Nordic countries
  - In Finland 67% have shopped online during the pandemic\*
  - 35% of Finns have shifted to a higher share of online shopping during the pandemic\*
  - 35% of online shoppers in Finland state that their shift to online is permanent\*
- WTO forecasts relatively optimistic scenario in which the volume of world merchandise trade in 2020 would contract by 13%, and a pessimistic scenario in which trade would fall by 32%.\*\*



Consumers who have shopped online in the previous two months

%, by category and country

World merchandise trade volume Q1/2005-Q4/2021



16 23.7.2020

\*Source: Strategy& Norstat Nordic consumer survey, 4/2020

\*\*Source: World Trade Organization 22/6/2020

#### Changing Consumer Behaviour





Retail going online New customer groups introduced to web everyday Fast and seamless experience Mobility the first option for most consumers Multible delivery options Expectations for same day and next day delivery rapibly increasing



Social responsibility Support your local – trend increasing



## Key Takeaways

- Solid performance across all operation in H1
- COVID-19 impacting consumer demand in several categories and shifting sales towards online
- Improved category management for better product margins
- Successful marketing for increased traffic and higher brand recognition

- Uncertainties regarding H2 due to market and COVID-19 development
- Guidance updated for 2020 due to strong H1
- Main listing done as one next step for the company
- Financial situation secured for growing dividend and opens up opportunities for investments



#### GZR Progressiv-e 275+ -sähköpyörä, 19"







#### More Information

#### Contacts

Panu Porkka, CEO panu.porkka@verkkokauppa.com

Mikko Forsell, CFO mikko.forsell@verkkokauppa.com

IR investors@verkkokauppa.com Links

Investors site www.verkinvest.com

Company Releases mailing list www.joinverk.com

Company Investor Webcasts www.verklive.com Upcoming events in 2020 Q3/2020, Friday 23 October 2020



This document is not an invitation to subscribe for or purchase any securities or make any investment decisions in respect of the Company or its securities.

This document is not for publication or distribution, directly or indirectly, in or into Australia, Canada, the Hong Kong special administrative region of the People's Republic of China, Japan, New Zealand, South Africa, Singapore or the United States, or any other jurisdiction in which the distribution or release would be unlawful.

The inclusion of financial information in this presentation should not be regarded as a representation or warranty by the Company, or any of its affiliates, advisors or representatives or any other person as to the accuracy or completeness of such information's portrayal of the financial condition or results of operations of the Group.

This document includes "forward-looking statements" that involve risks, uncertainties and other factors, many of which are outside of the Company's control and could cause actual results to differ materially from the results discussed in the forward-looking statements. Forward-looking statements include statements concerning the Company's plans, objectives, goals, future events, performance and/or other information that is not historical information. The Company undertakes no obligation to publicly update or revise forward-looking statements to reflect subsequent events or circumstances after the date made, except as required by law.

The market and industry data and forecasts included in this presentation were obtained from internal surveys, estimates, experts and studies, where appropriate, as well as external market research, publicly available information and industry publications. The Company and its affiliates, directors, officers, advisors and employees have not independently verified the accuracy of any such market and industry data and forecasts and make no representations or warranties in thereto. Such data and forecasts are included herein for information purposes only.



